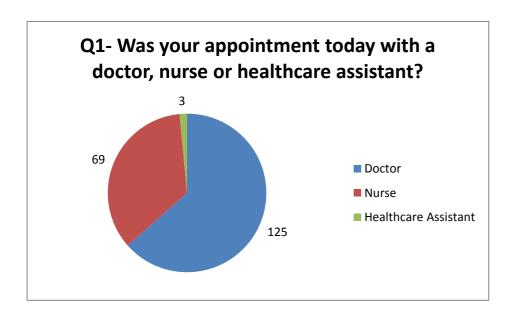
## **RESULTS OF PATIENT SURVEY 2014/2015 - DR SELBY & PARTNERS**

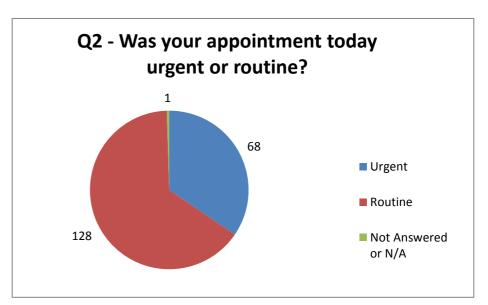
	Male	Female	Total
Group 1 - 15 - 24 year olds	0	0	0
Group 2 - 25 - 39 year olds	0	0	0
Group 3 - 40 - 64 year olds	0	0	0
Group 4 - Age 65 yrs +	0	0	0
Total	0	0	197

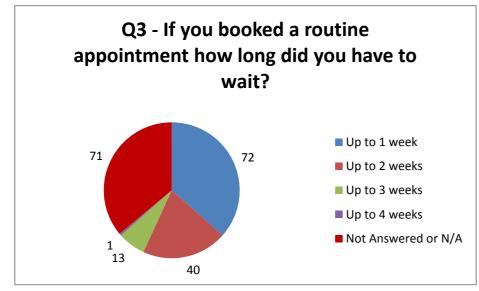
Spoilt papers = 3

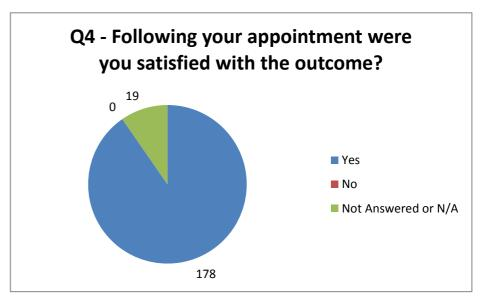
QUESTIONS:											Total
Q1- Was your appointment today with a doctor, nurse or healthcare assistant?	Doctor	125	Nurse	69	Healthcare Assistant	3					197
Q2- Was your appointment today, urgent or routine?	Urgent	68	Routine	128	Not Answered or N/A	1					197
Q3 - If you booked a routine appointment how long did you have to wait?	Up to 1 week	72	Up to 2 weeks	40	Up to 3 weeks	13	Up to 4 weeks		Not Answered or N/A	71	197
Q4 - Following your appointment were you satisfied with the outcome?	Yes	178	No	0	Not Answered or N/A	19			,		197
Q5 - If you needed another appointment, were you able to rebook this at the reception desk?	Yes	120	No	6	Not Answered or N/A	71					197
Q6 - Were you confident about the nurse's/doctor's ability to provide care?	Yes	181	No	2	Not Answered or N/A	14					197

## **RESULTS OF PATIENT SURVEY 2014/2015 - DR SELBY & PARTNERS**

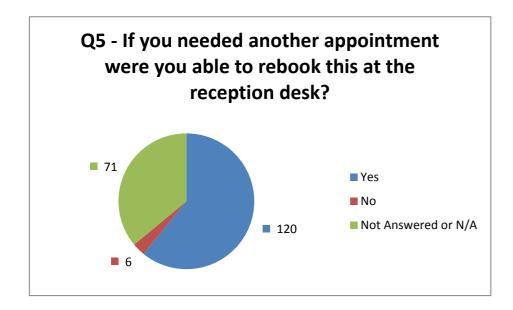


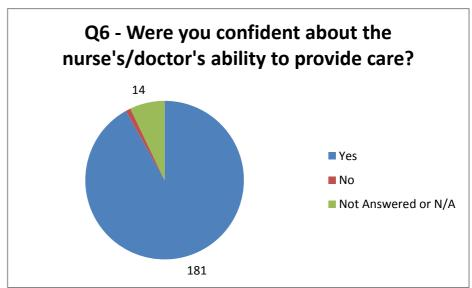






## **RESULTS OF PATIENT SURVEY 2014/2015 - DR SELBY & PARTNERS**





Published March 2015