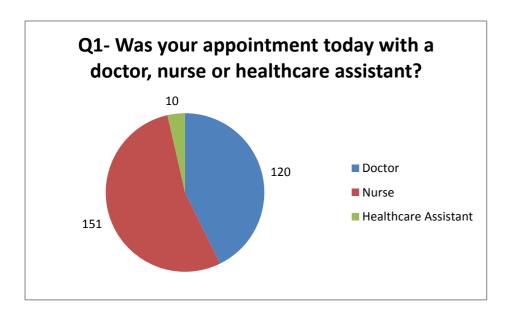
## **RESULTS OF PATIENT SURVEY 2016 - HAVERHILL FAMILY PRACTICE**

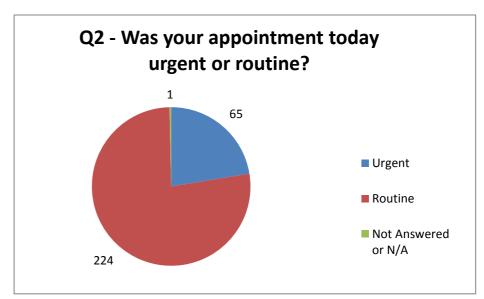
Surveys Issued: 300 (290 returned)

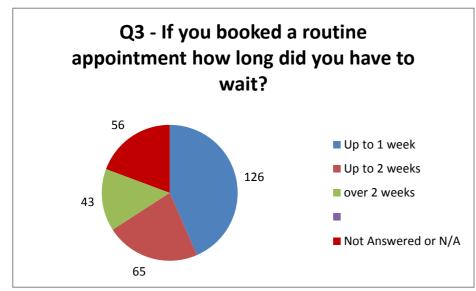
	Male	Female	Total
Unclassified			12
Group 0 - 0 - 14 year olds	3	2	5
Group 1 - 15 - 24 year olds	3	10	13
Group 2 - 25 - 39 year olds	9	28	37
Group 3 - 40 - 64 year olds	51	58	109
Group 4 - Age 65 yrs +	42	72	114
Total	108	170	290

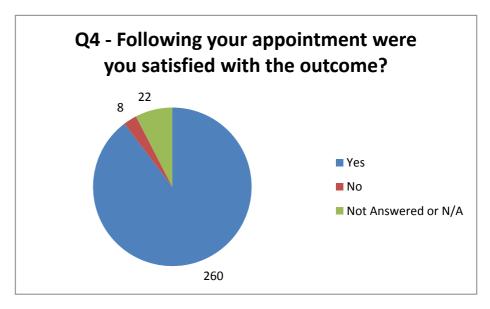
QUESTIONS:											Total
Q1- Was your appointment today with a doctor, nurse or healthcare assistant?	Doctor	120	Nurse	151	Healthcare Assistant	10	ECP		Not Answered or N/A	6	290
Q2- Was your appointment today, urgent or routine?	Urgent	65	Routine	224					Not Answered or N/A	1	290
Q3 - If you booked a routine appointment how long did you have to wait?	Up to 1 week	126	Up to 2 weeks	65	over 2 weeks	43			Not Answered or N/A	56	290
Q4 - Following your appointment were you satisfied with the outcome?	Yes	260	No	8					Not Answered or N/A	22	290
Q5 - If you needed another appointment, were you able to rebook this at the reception desk?	Yes	133	No	29					Not Answered or N/A	128	290
Q6 - Were you confident about the nurse's/doctor's ability to provide care?	Yes	272	No	3					Not Answered or N/A	15	290

## **RESULTS OF PATIENT SURVEY 2016 - HAVERHILL FAMILY PRACTICE**

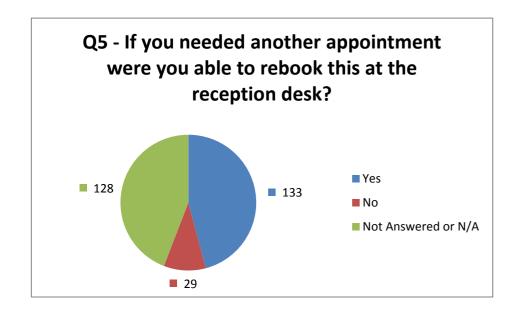


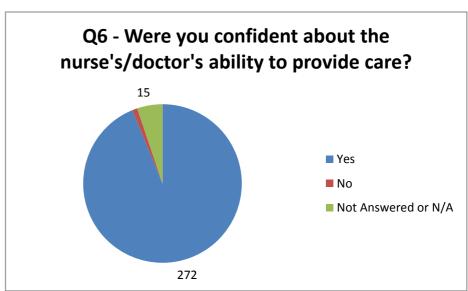






## **RESULTS OF PATIENT SURVEY 2016 - HAVERHILL FAMILY PRACTICE**





Jan-17